


2017 Year in Review An Overview of City Services A desirable place to live, work and play; rich in history and small town values!

Aztec Government: Aztec Tourism: Aztec Library: Aztec Municipal Golf: Like Us on Facebook: Community Notification:

www.aztecnm.gov www.aztecnm.com www.azteclibrary.org www.aztecmunicipalgolfcourse.com www.facbook.com/aztecnewmexico everbridge NIXLE



Dear Citizens of Aztec,

The City of Aztec is proud to present you with our Year End Review. Our goal each and every day is to ensure faith in government through the transparent and effective operations of our local government. Local government is the only governmental level where you can reach someone without leaving the community that you call home. Our home is Aztec - a great place to live, work, play and raise a family.

Like 2016, this past year saw a continuation of struggles including job losses, decreases in gross receipts taxes, and families being forced to leave the area to find work. However, there were a lot of positives that occurred in 2017. We worked hard and stayed on course for our major projects and maintained our current level of operations.

We accomplished several major projects this past year including completion of the sewer outfall line, the Western drive reconstruction project, completion of the Airport tarmac and a successful Youth Conservation Corp project. As we wrap up 2017, we look forward to 2018.

Acting City Manager Steve Mueller

Executive Office

2017 Commissioners



DISTRICT 1 (2016 - 2020)	Austin R. Randall	arandall@aztecnm.gov
DISTRICT 2 (2014 - 2018)	Sally Burbridge (Mayor)	sburbridge@aztecnm.gov
DISTRICT 3 (2016 - 2020)	Sherri Sipe (Mayor Pro-Tem)	ssipe@aztecnm.gov
DISTRICT 4 (2014 - 2018)	Katee McClure	kmcclure@aztecnm.gov
DISTRICT 5 (2014 - 2018)	Sheri L. Rogers	srogers@aztecnm.gov
CITY ATTORNEY	Larry Thrower	

3

Department Directory

			Page
Administration / City Hall	Joshua Ray City Manager (January – October)		5
	Karla Sayler City Clerk/Personnel Administrator	334-7603 ksayler@aztecnm.gov	5
Animal Care and Control	Tina Roper Director	334-7678 troper@aztecnm.gov	6
Community Development	Steven Saavedra Director	334-7605 ssaavedra@aztecnm.gov	7
	Bob Carmen Code Compliance Officer	334-7697 rcarman@aztecnm.gov	7
Electric Department	Ken George Electric Director	334-7665 kgeorge@aztecnm.gov	24
Finance	Kathy Lamb Finance Director	334-7653 klamb@aztecnm.gov	8
Fire Department	Kevin Simpson <i>Fire Chief</i>	334-1180 (administrative) ksimpson@aztecnm.gov	13
Information Technology	Wallace Begay <i>IT Director</i>	334-7688 wbegay@aztecnm.gov	13
Library	Katherine Skinner Library Director	334-7657 kskinner@aztecnm.gov	14
Motor Vehicle Division	Delain George <i>MVD Director</i>	334-7691 dgeorge@aztecnm.gov	15
Municipal Courts	Carlton Gray <i>Municipal Judge</i>	334-7640	15
Parks & Recreation / General Services	Steve Mueller General Services Director	334-7664 smueller@aztecnm.gov	16
Police Department	Mike Heal <i>Chief of Police</i>	334-7620 (administrative) mheal@aztecnm.gov	17
Projects Management / Tourism	Edward Kotyk Special Projects - Tourism Manager	334-7689 ekotyk@aztecnm.gov	18
	Wilann Thomas Visitor Center Supervisor	334-9551 goaztec@aztecnm.gov	21
Public Works / Water & Wastewater	William Watson City Engineer-Public Works Director	334-7661 wwatson@aztecnm.gov	19/26
Senior-Community Center	Cindy lacovetto Director	334-7617 ciacovetto@aztecnm.gov	20
Utility Customer Service	Delain George <i>Director</i>	334-7670 dgeorge@aztecnm.gov	25
Youth Conservation Corp	City Staff		22

4

Social Media

	Facebook	Twitter
City of Aztec	aztecnewmexico	@cityofaztec
Airport		@aztecairport
Animal Shelter	Friends of the Aztec Animal Shelter	
Library	aztec public library	
Police Department	aztecpd	
Tourism	CityofAztec	

Administration

G

E

 \mathbf{N}

E

R

A

L

F

U

Ν

D

City Clerk / Human Resources

City Clerk / Human Resources			
		2017	2016
Current number of employees		90	80
Newly hired employees (full time)		19	15
Newly hired employees (part-time)		7	3
Newly hired employees (seasonal)		5	4
Newly hired employees (YCC, summer only)		13	18
Terminated employees (quit or fired)		27	17
		21	.,
Total Regular Hours Worked		192,144	196,204
Total Overtime Hours Worked		5,696	5,472
Total Wages		\$4,514,952	\$4,496,910
5			
# of Women Employees		56	49
# of Native American Employees		9	11
# of Hispanic / Latino Employees		23	19
# of African American Employees		2	1
	Total	90	80
Commission Meetings			
Regular Commission Meetings		23	23
Special Commission Meetings		4	5
Workshops		10	8
	Total	37	36
Claims			
Tort		15	7
Workman Comp		6	7
Employage			

Animal Care and Control

Cases / Animals Received									
	<u>2017</u>	<u>2016</u>	<u>2015</u>						
Dogs	2,890	2,491	2,847						
Cats	1,897	1,761	2,100						
Other Animals	100	78	86						
Total	4,887	4,330	5,033						
Spayed / Neutere	d								
Dogs	648	566	723						
Cats	354	403	332						
Total	1,002	969	1,055						
Adoptions									
Dogs	164	157	225						
Cats	104	132	126						
Other Animals	36	22	Not Tracked						
Total	304	311	351						
Returned									
Dogs	564	562	538						
Cats	37	52	18						
Other Animals	13	2	Not Tracked						
Total	614	616	556						
Transferred to Re	escue Grou	ips							
Dogs	909	630	620						
Cats	366	147	66						
Other Animals	8	28	Not Tracked						
Total	1,283	805	686						
Revenues									
Donations	\$69,920	\$28,972	\$38,359						
Demellie	\$27,723	\$0	\$2,705						
Bernallio	$\psi Z I, I Z J$	~~							
Bloomfield	\$45,331	\$42,035	\$36,571						





Like Us on Facebook: Friends of the Aztec Animal Shelter

Employees

G

E

N

E

R

A

L

F

U

N

D

Full-time: 6 Part-time: 1



Community Development

Planning & Land Use Permits

	<u>2017</u>	<u>2016</u>	<u>2015</u>
Commercial	5	8	3
Demolition	2	1	2
Conditional Use	2	1	0
Land Use	23	1	22
Oil & Gas	0	2	5
Plats	17	20	26
Residential	6	29	31
Signs	96	70	69
Variances	3	1	1
Zones Changes	3	2	1
Total	157	135	160

Business/Commercial Developments

- McDonald's Remodel
- O'Reilly Auto Parts
- The HUB

Plans

Awarding of Metropolitan Redevelopment Area (MRA) Plan development to Consensus Planning. The purpose of the MRA plan is to examine conditions and assets of the core district economic market (Main Avenue) and make recommendations on how the private sector can improve the economic environment, create jobs, and advance economic diversity to the City and the region.

Workshops & Town Halls

Community Development held workshops with the City Commission, seeking input on signs, solar, wind turbines, outside storage, and the HUB. Pursuing a proactive and Comprehensive approach, the Community Development Department seeks to balance regulations and development in a manner that suits Aztec.

Code Compliance

	<u>2017</u>	<u>2016</u>	Top 3 Violations	<u>Cases</u>
New Notices	307	434	Weeds	208
Pending Cases	396	685	Outside Storage	20
Intent Cases	80	263	Unpermitted Signs	13
Closed Cases	259	411		
Citations Issued	25	22		

Community Development Employees

Full-time: 3 (January to October)

D

Finance REVENUES AND EXPENSES

The total expenditures for the City of Aztec for FY 2017 (July 2016 through June 2017) was \$24,802,111. Of that total, 24% or \$5,955,340, including transfers out, was for General Fund use. Other governmental funds are created to account for specific activities.

GENERAL FUND

The General Fund is the primary operating fund of the City. It exists to account for the resources used to pay for the services traditionally associated with local government, such as police and fire protection, parks & recreation, planning and community development and general administration of the City.

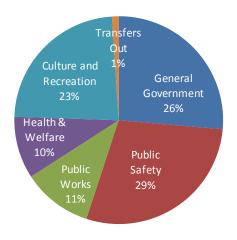
EXPENDITURES

\$5,955,341 FY17

\$5,986,366 FY16

		FY17	FY16
	Gross Receipts Tax	\$ 2,913,773	\$ 3,237,448
	Property Taxes	\$ 642,210	\$ 646,887
	Franchise Taxes	\$ 529,143	\$ 572,951
	Fees and Fines	\$ 319,759	\$ 367,381
WHERE DID THE	Intergovernmental	\$ 626,652	\$ 308,736
MONEY COME	Services	\$ 688,985	\$ 322,542
FROM?	Misc Income	\$ 290,780	\$ 560,977
	Licenses & Permits	\$ 27,570	\$ 71,427
	Interest Earnings	\$ 8,972	\$ 6,731
	Transfers In	\$ -	\$ -
	GRAND TOTAL	\$ 6,047,844	\$ 6,095,080

Т



HOW WAS THE MONEY SPENT?

General Government Includes Commission | City Administration | Courts | Finance | City Attorney | MVD |Information Technology | Building Maintenance | Community Development | Project Management

OTHER GOVERNMENTAL FUNDS

Special Revenue Funds							Capital Pr	roject Fun	nds.				
Revenues	\$	3,168,518	FY17	\$3	,279,772	FY16	Revenues	\$	447,741	FY17	\$	494,127	FY16
Expenditures	\$	3,658,513	FY17	\$3	,639,589	FY16	Expenditures	\$	358,360	FY17	\$	611,789	FY16
Transfers In	\$	60,000	FY17	\$	50,000	FY16	Transfers In			FY17	\$	38,000	FY16
Funds include Fund, State	or ot of ea ord Mur Fire	her restricte ch special re inance, fede	d revenue evenue fun ral or state Fund, Law ctions Fun	sourc d are statu / Enfc ds, Le	ces. The u specified utes. orcement P odgers Tax	ses and by City Protection	Funding sou Variances in ca large capital	tion urce apita proj	or constructio s include dec (federal l project fund	on of majo dicated tax and state s are due ar could in	or ca x reve). to th nclue	pital facilitie enues and ne one-time de a large s	es. grants nature of treet or

ENTERPRISE FUNDS

Enterprise funds are used to account for operations that are financed and operated in a manner similar to private business enterprises. The costs of providing services to the public are financed or recovered primarily through user charges. The City of Aztec has a Joint Utility Fund which includes Electric, Water and Wastewater and separate enterprise funds for Irrigation, and Solid Waste.

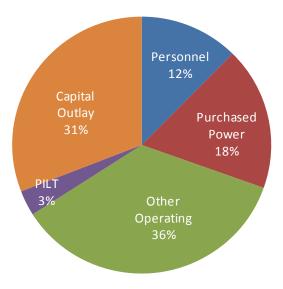
JOINT UTILITY FUND

The **Joint Utility Fund** accounts for the operations of the electric, water and wastewater utilities. Electric rates were adjusted July 2009, water rates in July 2010 and wastewater rates in July 2013.

EXPENSES \$13,181,479 FY17 \$10,213,476 FY16

PILT – Payment in Lieu of Taxes, represents the amount which would be paid to the City if utilities were provided by another entity/business. The funds are transferred to the General Fund and included in Franchise Tax revenues.

HOW WAS THE MONEY SPENT?



WHERE DID THE MONEY COME

		FY17	FY16
Charges for Services	\$	8,611,292	\$ 9,714,773
Miscellaneous	\$	87,266	\$ 196,929
Gross Receipts Tax	\$	73,203	\$ 81,333
Intergovernmental	\$	401,735	\$ 138,155
Investment Earnings	\$	68,760	\$ 38,840
Loan Proceeds	\$	3,324,802	
GRAND TOTAL	\$1	2,567,058	\$ 10,170,030

The \$614,421 difference between the FY17 Revenues and Expenses required the use of cash reserves to meet the obligations for the fiscal year.

Solid Waste Fund							
Revenues	\$	673,190	FY17	\$	666,336	FY16	
Expenditures	\$	722,332	FY17	\$	715,993	FY16	
Transfers In	\$	-	FY17	\$	-	FY16	

Trash collection and recycling station are funded solely by user fees collected from residents and commerical customers. The City contracts trash collection services through Transit Waste. Solid waste user fees were last adjusted October 2008

Irrigation Fund									
Revenues	\$	484	FY17	\$	13,413	FY16			
Expenditures	\$	8,088	FY17	\$	2,740	FY16			
Transfers In	\$	-	FY17	\$	-	FY16			

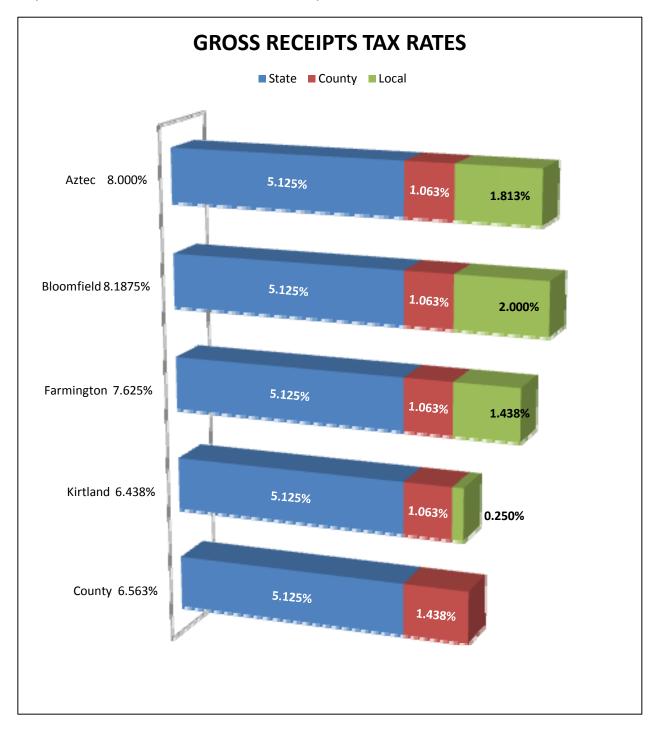
The irrigation fund is supported by fees collected through property taxes in accordance with established assessment districts within the City. The fees are for the maintenance of specific drainage systems within the assessed districts.

	Golf Course Fund		
Revenues	9	\$ 236,163	FY16
Expenditures	\$	\$ 424,448	FY16
Transfers In	\$	\$ 130,000	FY16

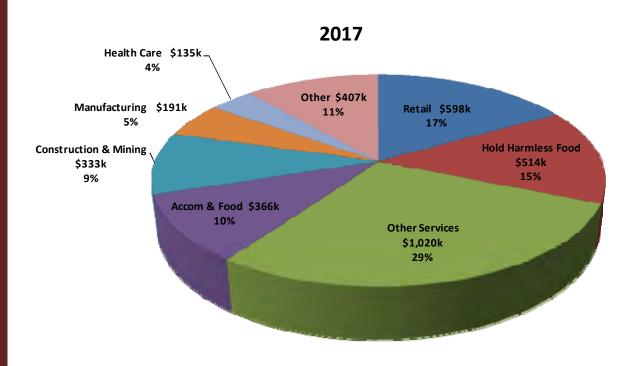
The City entered into a lease agreement for the operation of the Aztec Municipal Golf Course at Hidden Valley on February 10, 2015. User fees are the sole source of funding for the operation of the course and requires support from other City funds to meet operational requirements. As a result, the operations were consolidated into the General Fund effective FY2017

GROSS RECEIPTS TAX

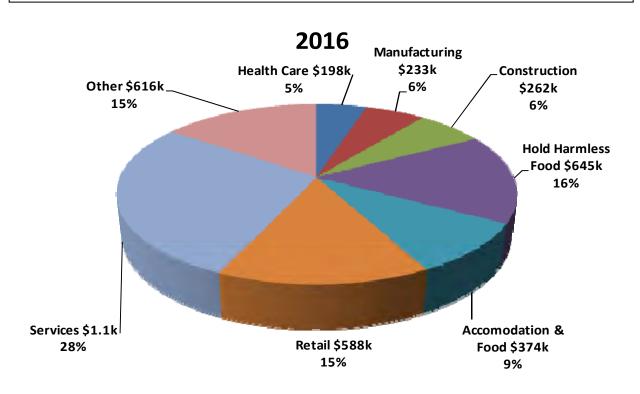
The largest revenue resource in the City's General Fund is Gross Receipts Tax (GRT). Specific increments of GRT also benefit the Municipal Road Fund, Capital Projects Fund and Joint Utility Fund. The City's rate of 8% is comprised of state, county and city tax increments. While the city increment has not increased since July 2004; both the state and county have increased their rates which have Increased the total rate in Aztec. The city receives .03 gross receipts tax revenue for each taxable dollar spent in Aztec.



2017 TOTAL GROSS RECEIPS TAX REVENUE= \$3.57 MILLION



2016 TOTAL GROSS RECEIPTS TAX REVENUE= \$4.05 MILLION



Fire Department

Responses & Volunteers			
	<u>2017</u>	<u>2016</u>	<u>2015</u>
Total Calls	1,380	1,474	1,467
Volunteers	14	17	Not recorded
Information Techr	nology		
Network and WiFi System			
	<u>2017</u>	<u>2016</u>	<u>2015</u>
PCs and Laptops	122	115	150
Servers	14	15	16
Public Wi-Fi Hot Spots			
Distinct Users	56,866	27,606	8,013
Daily Average	712	146	282
<u>City Wi-Fi Hot Spots</u>			
Distinct Users	3,482	1,110	1,608
Daily Average	225	3	106
Total Storage (Terabytes)	3.32	3.32	2.8

Major Projects Completed

- Migration of Exchange 2003 to Office 365 mail services.
- ITRON Security Manager Database Installed.
- LEERMS / Full Court Enterprise interface installation, for Citation Export and Import.
- Complete lock City Wide programming with distribution of FOBS, ID's. Next phase is to print ID's for staff with issued FOBS.
- Upgraded Police Watch Guard Video system with added feature of cloud share with LT. Gonzales.
- Full Court New server migration complete, new workstation for Video arraignment.
- Adding new Fiber connections throughout city of Aztec for additional infrastructure builds to airport, water treatment, SCADA and SJCCA.

Employees

Full-time: 2

2017	2016	2015
		2,008
		1,020
1,034	304	1,020
37 /68	3/ /30	33,875
		53,818
		\$14,554.54
		1,628
5,211	1,903	1,020
72 506	82.052	80,697
		3,748
		129
110	51	123
25	25	24
		2
		31,972
23,124	55,150	b r3r3r2
		MIMIY
2/5	317	191
		2,640
11,004	7,720	2,040
	2017 2,806 1,094 37,468 64,057 \$12,419.90 3,211 72,596 2,184 110 25 2 29,124 25 2 29,124 345 11,364	$\begin{array}{cccccccccccccccccccccccccccccccccccc$

List of Services

G

E

N

E

R

A

L

F

U

 \mathbf{N}

D

- Books, DVD movies, audio books, magazines, newspapers, e-books and e-audio
- Reference and information service
- Recreational and educational classes and programs for all ages
- Public Internet Access
- Public workstations equipped with latest MS Office software (2013)
- Free public access Wi-Fi
- Photocopying, Faxing, & Printing
- Three (3) meeting room spaces

Employees

Full-time: 2 Part-time: 3 Volunteer Hours: 323

Motor Vehicle Division

Licenses and Registrations

	<u>2017</u>	<u>2016</u>	<u>2015</u>
State Reimbursement (Processed Transactions)	\$88,370	\$82,651	\$84,230
City Administration Fees	\$71,428	\$68,185	\$62,004
Driver's Licenses and ID's	5,120	4,376	4,625
Senior Driver's Licenses	576	823	861
Registration/Titles	6,263	6,094	5,900
Road Tests	419	490	503
VIN Inspections	759	780	605
Misc.: Citations, License Reinstatements	1,060	1,007	Not Tracked
Total Transactions	14,197	13,570	12,494

Employees Full-time: 3.25 Part-time: 2

Municipal Courts

Cases

		<u>2017</u>	<u>2016</u>	<u>2015</u>
	Miscellaneous Cases Dismissed	1,081	987	1,155
	Cases Deferred	160	217	184
4	DWI Convictions	55	44	37
	Warrants Issued	716	811	982
	Warrants Served	728	701	968
	Criminal Summons	301	126	150
1	Community Service Hours	2,358	2,840	3,346
Т	Traffic Citations	3,805	4,348	5,271
)	Collections			
J	Collections	¢060.006.64	¢200 702 00	¢224 060 94
	Fines	\$260,096.61	\$299, 783.90	\$334,069.84
	Contempt Fees	\$17,170.48	\$42,299.98	\$53,581.88
	Forfeitures	\$1,200.00	\$4,690.00	\$3,490.00
	Correction Fees	\$63,625.60	\$79,401.00	\$87,477.00
	All Categories Below Are Pass Thru To S	tate Agencies		
	Judicial Education	\$8,963.60	\$11,440	\$12,976
	DWI Intoximeter Fee	\$3,640	\$2,943	\$2,173
	DWI Prevention Fee	\$3,226	\$2,318	\$1,948
	Traffic Safety Fee	\$3	\$0	\$9
	Court Automation Fee	\$19,115	\$22,900	\$26,112
	Laboratory Fee	\$2,360	\$1,078	\$3,120
	Employees			
	Full-time: 1			

Full-time: 1 Part-time: 2

Parks & Recreation / General Services

	Inventory			
	Parks / Special Use Areas Irrigated Areas Trails City Buildings & Structures	2017 18 (156.2 acres) 108 acres 16.4 miles 47	18 (242.8 acres) 198 acres 16.4 miles	17 (205.6 acres) 158 acres
	General Services Work Orders Processed	295	256	242
-	Recycling Revenue from Recycling (Steel and Aluminum) Recyclables Collected (Cardboard, paper, and plastics)	\$0 27 tons	\$572.02 33 tons	\$1,036.14 38.5 tons
	Park Reservations and Speci Revenue from Reservations Park Reservations Major Events Held	al Events \$8,635 274 6	293	\$9,973 316 7
,	 Antique Truck Show Highland Celtic Games National Night Out 	• S	ot Quite 5K family Fi parkles Event & San /EBE Racing	
	Recreation			
	Aztec Baseball Aztec Roping Club Girls Fast Pitch Softball Youth Football Youth Soccer WEBE Racing (Motocross) Revenue from Associations	<u>2017</u> <u>Participants/Games</u> 233/209 No report 897/80 123/38 277/265 150+ \$7,360.80	2016 Participants/Games 295 / 230 1,276 / 22 910 / 55 172 / 36 280 / 170 700+ \$7,247.40	<u>2015</u> <u>Participants/Games</u> 315 / 262 Unknown 125 / 88 243 / 37 250 / 188 - \$5,602
	Major Projects Completed			

• Library Parking Lot & Navajo Street Corner Renovation; see YCC for more details.

Employees

G

E

N

E

R

A

L

F

U

N

D

Full-time: 11 (general services / parks / custodians / recycling) Seasonal: 3

Police Department

Offenses

G

E

N

E

R

A

Τ

F

U

N

D

	2	Solved		Pending/Inactive			<u>Total</u>		
	2017	2016	2015	2017	2016	2015	2017	2016	2015
Homicide	3	0	0	0	0	0	3	0	0
Sex Offenses	10	7	9	4	8	3	14	15	12
Robbery	2	0	0	2	1	3	4	1	3
Assault and Battery	122	69	119	34	36	44	156	105	163
Burglary / B&E	13	5	10	33	64	18	46	69	28
Larceny	40	12	50	113	90	99	153	102	149
Auto Theft	4	4	5	4	10	4	8	14	9
Arson	1	1	0	0	3	2	1	4	2
CDP	24	12	20	76	69	85	100	81	105
DWI	81	50	53	0	0	0	81	50	53
Drug Offenses	101	82	123	0	4	4	101	86	127
Runaways	19	7	19	0	1	0	19	8	19
Warrants	98	99	147	0	0	0	98	99	147
White Collar Crimes	16	8	19	20	18	23	36	26	42
Other Offenses	224	174	276	32	43	38	256	217	314
Total	778	530	850	318	347	323	1,076	877	1,173

Fiscal Value of Offenses

<u> </u>		<u>2017</u>	<u>2016</u>	<u>2015</u>
	Total Stolen	\$132,964	\$288,188	\$172,760
•	Total Recovered	\$42,993	\$180,325	\$133,621
1	Calls for Service			
	Incidents	8,660	9,571	10,733
	Traffic Stops	5,679	5,472	6,807
	Total	14,339	15,043	17,540
-	Other Stats			
	Reports Taken	1,017	972	1,182
-	Citations	4,191	4,717	5,504
	Juvenile Arrest	97	67	118
)	Adult Arrests	391	311	419

Employees

Full-time Officers: 13 Full-time Staff: 2 Part-time Staff: 1

Community Events & Parades

Community Events

- 5k Runs (2)
- Community Presentations
- Alien Bike Run
 Emergency Preparedness
- Aztec Sparkles Fleeced by the Police Chief's Coffee
 - Highland Festival
- Clean & Safe • Kids Fair

- National Night Out
- Red Ribbon Week
- Safety Audits Safe Treats
- Echo Food Drive

Parades

- AHS Homecoming-(Cancelled)
- Antique Truck Show
- Founders Day
- School Sporting Events Christmas Parade
- 12-07-2017 AZTEC HIGH SCHOOL SHOOTING ~ WE HONOR CASEY & PACO

17th Year in 2017

17

Projects Management

Geographical Information Systems (GIS)

Expanded our GIS system to include GPX and maps for numerous attractions around Aztec and the Four Corners.

Stormwater

Farmington, Aztec and San Juan County have formed a partnership in accordance with the new MS4 permit requirements. Future funding for stormwater projects require local partnerships.

Addressing

G

E

N

Æ

R

A

L

F

IJ

N

D

	<u>2017</u>	<u>2016</u>	<u>2015</u>
New Address	6	9	20
City Code Book, Policies, and Pla	ns		
Ordinances	13	4	8
Chapters Amended	2, 5, 11, 16, 17, 26	1, 2, 11, 22	16, 17
Commission Policies	Amended	-	-
Personnel Policy	-	-	Amended
Safety Policy	Amended	Amended	Amended
Parks & Recreation Enhancement Plan	-	Amended	-
YCC Four Year Plan	Amended	-	-

Graphic Design & Signage Projects

• Design and installation of directional signage on Ash/Aztec Blvd and Ash/Chaco.

Special Projects

• Construction of HUB ramp.

Tourism / Visitor Center

- Creation of "Color Me Aztec Ruins" coloring book for children. The coloring book highlights different architecture and aspects of ancestral pueblo life.
- Completion of a Tourism Marketing Plan.
- Installation of TV for displaying Four Corners attractions.
- New kitchen cabinets and sink installed.
- Installation of rollers for brochure racks.
- Map hanging system.

See Tourism / Visitor Center section for more details.

Web Sites

Maintenance of four (4) web sites for the City:

	Pages	PDF	<u>Images</u>	<u>GPX/KML</u>	<u>Videos</u>	Docs/Xcell
Government - <u>www.aztecnm.gov</u>	106	711	268	0	0	0
Tourism - www.aztecnm.com	309	394	2,828	90	19	0
Library - www.azteclibrary.org	29	38	27	0	0	0
Kiva - City Intranet	43	631	17	0	0	115
Total	487	1,774	3,140	90	19	115

YCC Program

Oversaw the implementation of the YCC project at Family Center, Senior-Community Center, Llano Street. See YCC section for details.

Employees

Full-time: 3 = Dept Head (1) GIS (1) Visitor Center Supervisor (1) Part-time: 1 (Visitor Center)

Public Works

Projects Completed

ADA Plans

• ADA plan for public right-of-ways completed.

Airport

• New Airport Tarmac

FEMA and/or

- Blanco Arroyo Stabilization
- Drainage Projects Blanco Arroyo/Church Alley Bridge
 - Drainage Studies (Blanco, Kokopelli and Hampton areas)
 - Fairgrounds/Lower Animas Ditch Culvert
 - Little Sarah Circle New Storm Drainage System
 - Museum Flood Control
 - Sabina / XTO Detention Pond
 - William Arroyo Stabilization along Hartman Park

Lover's Lane/Lower Animas Ditch Box Culvert.

Main Sewer Outfall Transmission Line Constructed

HUB

Interior remodel and Wall Demolition

Irrigation

Streets

- Arterial 1b Constructed
- Western Drive Reconstruction

Wastewater

Animas River Head Gate Replacement

Call Outs

Water

Western Drive

	<u>2017</u>	<u>2016</u>
After Hour Calls	44	59
Irrigation Call Outs	Not recorded	31
Line Locates	524	668
Sewer Plug Removals	35	42
Water Call Outs	63	88



 \mathbf{F} U N D

Senior – Community Center

Patrons

G

E

N

E

R

A

L

F

U

N

D

Patrons			
	<u>2017</u>	<u>2016</u>	<u>2015</u>
Active Clients	647	502	490
Congregate Meals	12,240	10,882	11,575
Home Delivery Meals	27,079	24,772	24,698
Revenue from Meals	\$24,117	\$27,171.84	\$27,031.98
Assess/Reassessments	647	586	520
AARP Tax Calls	794	653	617
Transports	2,141	1,626	1,566
Senior Activities (Partic	cipants)		
Exercise	1152	1,650	1,540
Dominoes	849	765	1,207
Billiards	862	647	907
Bingo	756	577	893
Pinochle	261	281	573
Blood Pressures	182	110	438
Better Breathers	N/A	57	127
Hair Cuts	57	31	89
Jam Session	257	33	91
Seniors Zumba	N/A	161	0
Community Activities (Participants /	Hours)	
Thanksgiving Dinner	180+	120+	150+
Christmas Dinner	300+	200+	200+
Breakfast	75	50 (1x)	150 (2x)
Bountiful Baskets	N/A	280hrs	1,200hrs
Church/Bible Studies	351	-	-
Dance Team	60	-	-
	2,481hours	1,280hrs	9,360hrs
Mahjong	59	-	-
Rabies Clinic	567	338	286
Flu Vaccinations	55	567	544
SCA, VIP Luncheon,	N/A	0	653
4H and Scouts	240	120	883
Craft Fairs	211+	377	0
Special Events (Individu	ual or Group	Use of Cente	er)
Revenue from Rental	\$2,780	\$3,320	\$2,770
# of Special Events	215	165	186

Employees

City Full-time: 2 (Director & Head Cook) City Part-time: 1 (Admin Assistant) Northwest New Mexico Seniors Inc: 2 Drivers Northwest New Mexico Seniors Inc: 1 Kitchen Assistant Senior Community Service Employment Program : 2 Trainees TNAF: 1 Office Aide Volunteers: 2,548 hours

Facility Upgrades

- Storeroom upgrades/Shelves
- Repairs to specific areas of roof
- Painting
- Landscaping
- Exercise Equipment
- Additional Lighting
- Upgrades to Stage

Outreach Programs

- 2nd Annual Steamers and Dreamers
- 2nd Year AA Unity Group
- Assistance to 3 Needy Families
- Warm Feet (80 pairs of socks)
- Clothes sharing with Senior Living Facilities
- Elite All Stars Dance Team

Staff

- Director & Kitchen Supervisor Food Handling Certified
- Active member of the Adult
- Protective Disciplinary Team
- 2nd Place in Christmas Parade

Good Neighbors Deeds

- Planting Flowers at City Hall.
- Packages/Letters to servicemen.
- Yard Cleanup/Elderly.
- Stocking a food pantry (Pansa Llena).
- A Thanksgiving Meal Box to 5 families.
- Christmas Cards to 2 local Senior Living Facilities.
- Locating Housing and completely furnishing them for 3 Seniors.
- Clothes sharing with needy families of the Community.
- Food sharing with PATH, Daily Bread, Child Haven.
- Providing support both monetary and with food and gifts to families directly affected by the shootings, gave rides to McGee Park, and Transported drinks.

Tourism / Visitor Center

	Visitors			
		2017	2016	2015
	Walk-Ins	3,470	3,760	5,113
	Phone Inquiries	862	862	1,004
	International Travelers	17 Countries	28 Countries	29 Countries
	Top 4 Countries	Canada (48)	Germany (56)	Canada (60)
	·	Germany (24)	France (35)	France (54)
		France (18)	Canada (25)	Germany (49)
				United Kingdom (40)
	USA Travelers	50 states	47 States	49 States
	Top 4 States	Colorado (282)	Colorado (266)	Colorado (442)
		New Mexico (175)	Texas (139)	New Mexico (257)
Ĩ		Texas (120)	New Mexico (132)	Texas (164)
		California (89)	California (106)	California (115)
				Galifornia (115)
2	Aztec Brochure Distribution			
T	Local Businesses	2,710	1,650	1,460
	NM Visitor Centers	0	2,500	2,025
	Sent to Travel Shows	600	0	0
	Aztec Ruins	1,000	1,800	1,200
	Fun & Games Distribution	6,200	8,200	4,000
	Certified Distribution	12,600	13,400	15,400
	Durango Airport	1,000	1,200	2,400
	Aztec Airport	50	135	135
	 Total	24,160	28,885	26,620
4	Requests for Additional Info	mation (Magazines/Int	ternet)	
	Sunset (Discontinued)	473	772	1,038
	True West (Discontinued)	197	66	163
	Grand Circle	1,028	1,408	1,829
ľ	Total	1,698	2,246	3,352
Ŧ	Informational Bags			
J	international Dage	2,522	3.099	1,602
-	Informational bags contain Aztec &			
	Sales			
	Visitor Center Store	¢902 60	¢045 64	¢1 014 07
		\$802.69		
	Geo-Tourism Maps	0 22 (\$265)	2 (\$25.76)	
	Arches/Regional/Bisti Maps	32 (\$265)	29 (\$290)	46 (\$460)
	Facebook			
	End of Year Total	2,548	2,290	1,983
	Increase By	258	307	508
	Major Achievements			
				• · ·
	-	m//initar Contar	Established Craphia	Ctondordo
	Completion of the Tourisi		Established Graphic	
	 Completion of the Tourism Marketing Plan 	•	Revision of In-House	Brochures
	 Completion of the Tourisi Marketing Plan Implementation of Social 	• Media paid ads	Revision of In-House Revision of the Azter	Brochures
	 Completion of the Tourisi Marketing Plan Implementation of Social Full year of Instagram according 	• Media paid ads • ount	Revision of In-House	Brochures
	 Completion of the Tourisi Marketing Plan Implementation of Social 	• Media paid ads • ount	Revision of In-House Revision of the Aztec Aztec Map	Brochures
	 Completion of the Tourisi Marketing Plan Implementation of Social Full year of Instagram according 	• Media paid ads • ount campaign •	Revision of In-House Revision of the Aztec Aztec Map	Brochures Brochure and the
	 Completion of the Tourisi Marketing Plan Implementation of Social Full year of Instagram action Development of Hashtag 	 Media paid ads ount campaign tec #LoveAztec) 	Revision of In-House Revision of the Aztec Aztec Map New Directional Sign	e Brochures c Brochure and the hage for Visitor Center

GENERAL FUND

Youth Conservation Corp (YCC)

Project 1. Family Center.

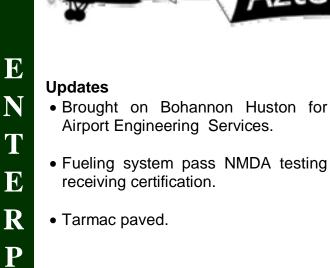
Redoing of landscape islands around the Family Center; removal of old flag poles, installation of electric for future sign lighting, fixing and new painting of Family Center monument sign, brick pavers along island bordering Llano Street.

Project 2. Senior-Community Center.

Landscaping west side of Senior-Community Center to control flooding; installation of underground electric conduit to remove overhead lines in future, construction of curbing to control sheet wash from parking lot.

Project 3. Llano Street.

Landscaping of the area on Llano Street in front of Embarcadero Apartments. This area was prone to flooding in the past.



Aztec Municipal Airport

Wings and Wheels

This year AMA hosted Aztec Wings and Wheel for two events.



E F U N

D

R

Ι

S

Electric Department

E N

T E R

P R I

S

E

F U N D

	Electric Customers				Major Projects Completed
		<u>2017</u>	<u>2016</u>	<u>2015</u>	 New power rates for
	Residential Customers (In City)	1,916	1,915	1,919	customers. • \$2,000,000 Pre-payment of
	Residential Customers (Out of City)	13	13	12	purchase power. Reducing purchase power cost from
1	Multi-unit Customers	732	729	749	.0495/KWH to .04424/KWH.
-	Commercial Customers	380	379	387	Allowing us to purchase
	School facilities	30	30	31	WRP & GRP. • Llano St rebuild.
١	City Facilities	68	70	62	 Mountain View rebuild.
	Solar Powered Customer	4	4	1	Ash Ave rebuild.
/	Total	3,143	3,140	3,161	 800 S Main bore & circuit tie. O'Reilly install.
)	New Services Installed	7	10	12	• Fiber to: Airport, Four
	Meters Read ¹ (each month)	5,990	5,979	5,674	Corners Bank, FEUS
	Disconnect Notices ¹	3,606	4,137	3,849	substation, and Solar Farm.
	Disconnect Notices (average/month)	300	345	320	 Community Center lighting conversion to LED and installation of new fans.
	Work Orders ²	3,759	3,827	4,010	

¹Meters read, disconnect notices includes both electric and water meters which is done by the Electric Department. ²Service work orders include service connects, turn on water service by electric meter technician, customer requests for billing re-reads, meter tests, yard light repair, new account read on, final bill read off and new service installations for water and electric.

* ***		Fi		L	lifetime	3,38	9,895
Trees Saved 2,194	Homes Powered 2,409,384 hrs		al Offset ,012 lbs.		2017	2,19	9,175
Environm	ental Benefits Since	Incept	ion	Ge	neration	k\	Wh
Aztec Solar Facil	ity						
Line Loss			1.3%		4.13%	:	3.88%
Kilowatt Hours Sc	ld	43	,810,062	42	,967,062	43,82	24,145
Kilowatt Hours Pu	irchased	42	,169,408	44	,817,938	45,59	94,211
			<u>2017</u>		<u>2016</u>		<u>2015</u>
Electric Distributio	n						
Transformers		697	700	669			
Street Lighting Po	oles	355	354	328			
Electric Power Po	oles 1	,986	1,994	1,976			
Electric Infrastru	cture						

24

Utility Administration

Utility Revenues and Payments

	Ounty Revenues a	inu rayments				
			<u>2017</u>	<u>2016</u>	<u>2015</u>	
	Utility Revenues	Collected	9,632,535	\$9,889,444	\$10,850,696	1 Can
	Payments Collect	ed/Processed	41,201	42,991	41,802	
	Accounts turned	over to Collection	230	224	196	1 = AP
7	Customer Visits		24,277	24,338	19,756	
	Payment by Mail		11,903	12,203	12,650	
J	Payments by Dro	р Вох	6,073	5,945	5,996	
	Payments by Azte	ec Website	3,022	2,643	2,070	
[Payments by Cre	dit Card	3,784	5,904	5,688	
7	Payment Arrange	ements	2,106	2,064		
	Utility Assistance	Program (UAP)	\$8,498	\$12,716		A DA
R	UAP Customers		41	54	43	-
	Service Work Ord		3,759	3,827	· · · · · ·	
	Final Bills Proces	sed	798	897	841	
	New Customers		419	412	354	
	Disconnect Notice	•	3,806	4,137		
	Disconnect Notice	es (ave/month)	317	345	320	
۲	Trash Services					
	Customers Billed	(Commercial)	296	274	299	-
	Customers Billed	(Residential)	2561	2,591	2,573	
	Business Licensir	ng				
	Revenues	•	\$20,675	\$22,540	\$22,425	
	Business Renewa	al Licenses	556	562	544	Certificate of Business Ovperabip
	New Business Li	censes	69	82	76	And Appendix and the state of t
ſ	Liquor Licenses		8	8	8	and and a second se
Ţ	Customer Service					
- -	Inbound & Outbo		12,386	12,099	12,174	
	Monthly Billing					
		Avg #	<u>Avg</u>			
	<u>Service Type</u>	of Services	<u>Consumption</u>	<u> </u>	<u>Jnit</u>	<u>Average \$</u>
	Electric	3,146	3,549,811	kWh		\$431,349
	Water	2,629	35,921	1000's Gall		\$152,707
	Waste Water	2,641	17,403	1000's Gall		\$102,608
	Solid Waste	2,914	2,615/299	Resid/Com	m Containers	\$56,655
	Employees					
	Full-time: 1.75					
	Part-time: 1					

Water & Wastewater

Water System

E
Ν
Т
E
R
P
R
Ι
S
E

F

U

Ν

D

-	<u>2017</u>	<u>2016</u>	<u>2015</u>
Residential Customers (In City)	1,880	1,870	1,824
Residential Customers (Out of City)	254	258	268
Multi-unit Customers	671	660	686
Commercial Customers	274	272	367
Commercial Bulk Water	12	22	20
Residential Bulk Water	28	29	31
School facilities	27	26	27
City Facilities	38	38	38
Wholesale Customers	3	3	3
Total	3,190	3,178	3,264
New Services Installed	7	5	15
Wastewater System			
Residential Customers (In City)	1,696	1,682	1,691
Residential Customers (Out of City)	1	1	1
Multi-unit Customers	665	660	681
Commercial Customers	237	246	245
School facilities	19	19	20
City Facilities	18	18	15
Total	2,636	2,626	2,653
New Services Installed	1	4	4

Major Projects Completed

<u>Water</u>

<u>Wastewater</u>

- Bladder Tank Pump Station SCADA.
 Scada.
 Scada
- Back Wash Pumps for the #2 plant backwash carriage.
- Installation of #5 pump VFD.

Contact Us		
Administration / City Hall	City Manager	334-7602
	Karla Sayler	334-7603
	City Clerk/Personnel Administrator	ksayler@aztecnm.gov
Animal Care and Control	Tina Roper	334-7678
	Director	troper@aztecnm.gov
Community Development	Steven Saavedra	334-7605
	Director	ssaavedra@aztecnm.gov
	Bob Carmen	334-7697
	Code Compliance Officer	rcarman@aztecnm.gov
Electric Department	Ken George	334-7665
	Electric Director	kgeorge@aztecnm.gov
Finance	Kathy Lamb	334-7653
	Finance Director	klamb@aztecnm.gov
Fire Department	Kevin Simpson	334-1180 (administrative)
	Fire Chief	ksimpson@aztecnm.gov
Information Technology	Wallace Begay	334-7688
	IT Director	wbegay@aztecnm.gov
Library	Katherine Skinner	334-7657
-	Library Director	kskinner@aztecnm.gov
Motor Vehicle Division	Delain George	334-7691
	MVD Director	dgeorge@aztecnm.gov
Municipal Courts	Carlton Gray	334-7640
·	Municipal Judge	
Parks & Recreation /	Steve Mueller	334-7664
General Services	General Services Director	smueller@aztecnm.gov
Police Department	Mike Heal	334-7620 (administrative)
	Chief of Police	mheal@aztecnm.gov
Projects Management	Edward Kotyk	334-7689
	Special Projects Manager	ekotyk@aztecnm.gov
	Wilann Thomas	334-9551
	Visitor Center Supervisor	goaztec@aztecnm.gov
Public Works /	William Watson	334-7661
Water & Wastewater	City Engineer-Public Works Director	wwatson@aztecnm.gov
Senior-Community Center	Cindy lacovetto	334-7617
-	Director	ciacovetto@aztecnm.gov
Utility Customer Service	Delain George	334-7670
	Director	dgeorge@aztecnm.gov
Aztec Government:	www.aztecnm.gov	
Aztec Tourism:	www.aztecnm.com	
Aztec Library:	www.azteclibrary.org	City
Like Us on Facebook:	www.facebook.com/aztecnewmexico	
Register to be Informed:	www.nixle.com	





J

-{